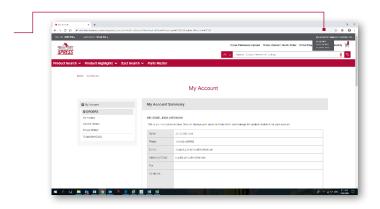


## Meritor Parts Xpress

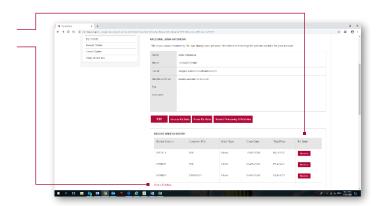
## **HOW TO** RE-ORDER AN OLD ORDER

## **How To:**

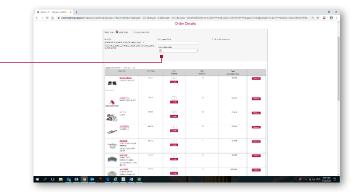
1. Sign in.



2. Scroll down to **Recent Order**. Click **Re-Order**For older orders click View All Orders.



- 3. All items from that order will be added automatically to your cart. **Add PO Number**.
  - All items will be added at current EPL and any approved and valid quotes.



## **How To:**

4. Check and submit your order after accepting the terms and conditions.

